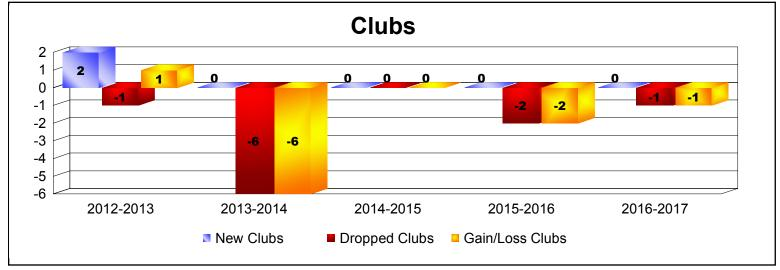
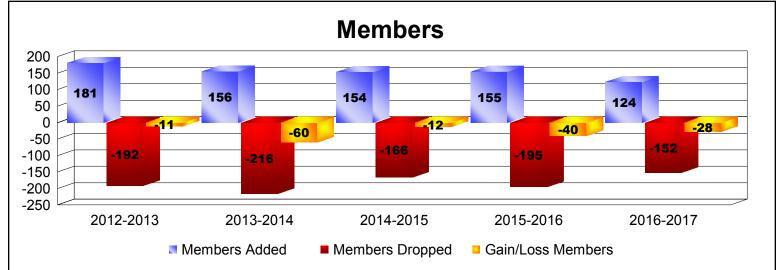
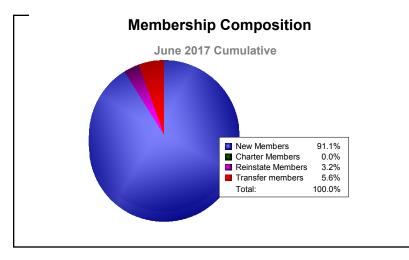
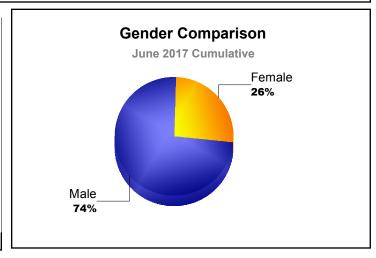
District 30 M As of June 2017 Cumulative

Year	New Clubs	Dropped Clubs	Gain/ Loss Clubs	New Members	Charter Members	Reinstate Members	Transfer Members	Total Member Added	Total Members Dropped	Gain/ Loss Members
2012-2013	2	-1	1	117	49	9	6	181	-192	-11
2013-2014	0	-6	-6	142	1	8	5	156	-216	-60
2014-2015	0	0	0	143	1	4	6	154	-166	-12
2015-2016	0	-2	-2	144	0	8	3	155	-195	-40
2016-2017	0	-1	-1	113	0	4	7	124	-152	-28
Average	0	-2	-2	132	10	7	5	154	-184	-30









MBR0065 Page 1 of 1 7/21/2017 12:51:08PM